



| Global Research | 23 October 2017

China SMEs – Headwinds gathering in Q4

- Headline SMEI moderated to 55.2 in October from 56.2 in September; all three key sub-indices eased
- · Weaker demand and supply-side disruption weighed on production activity; destocking started
- Financing conditions remained tough; expectations of two-way CNY movement are forming

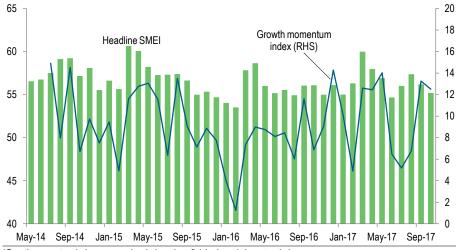
SMEI shows signs of weakening in October

China SMEs' activity moderated in October for the second consecutive month, according to our proprietary *Small and Medium Enterprise Confidence Index* (SMEI; Bloomberg: SCCNSMEI <Index>), a survey-based diffusion index gauging sentiment at more than 500 SMEs nationwide. The headline eased to 55.2 in October from 56.2 in September, with the growth momentum index moderating on a decrease in new orders (Figure 1). SMEs in the IT sector saw some improvement, while those in the manufacturing sector underperformed (Figure 3); small-sized enterprises generally outperformed medium-sized enterprises during the month.

The three key sub-indices – current performance, expectations and credit – all eased in October, with the expectations sub-index falling most notably (Figure 2), indicating downward pressure ahead. This is in line with our view of a gradual slowdown in the economy in Q4-2017. The components in the current performance sub-index showed that weaker demand and supply-side disruption weighed on production activity. The increase in raw-material prices appears to have been passed through to finished goods. We expect CPI inflation to trend up in the next 12 months, limiting room for monetary loosening.

Financing conditions remained tough overall, with SMEs' surplus cash squeezed and receivables turnover slowing. However, we expect the recently announced tax cuts and targeted reserve requirement ratio (RRR) cuts for SMEs to provide support over time. Expectations of two-way Chinese yuan (CNY) volatility heightened; the outlook for energy costs turned slightly more bullish.

Figure 1: Headline SMEI eased in October; growth momentum moderated China headline SMEI reading (LHS), growth momentum index* (RHS)



*Growth momentum index = new orders index minus finished goods inventory index

Source: Standard Chartered Research

MiFID II and Research - Are you impacted? Please contact us to discuss our MiFID II proposition.

Lan Shen +86 10 5918 8261 Lan.Shen@sc.com Economist, China Standard Chartered Bank (China) Limited

Shuang Ding +852 3983 8549 Shuang.Ding@sc.com Head, Greater China Economic Research Standard Chartered Bank (HK) Limited



Real activity moderated; outlook worsens

The current performance sub-index moderated to 55.7 in October from 56.6 in September, dragged down by slower sales and production. The sub-index for three-month expectations eased to 57.7 in October from 59.0 in September, with an increasingly cautious outlook on production and investment.

Weaker demand and supply-side disruption weighed on production activity

Slackening domestic demand was seen in October and is likely to continue in Q4. The current performance and expectations readings for new orders fell 4.2ppt and 3.3ppt, respectively, after the pick-up in September; new export orders held up (Figure 4). This is in line with our view of moderate growth in the near future on a cooling housing market, softening infrastructure investment and less accommodative policies.

Production activity also slowed due to the disruption in supply and weaker demand. The current performance readings for production and capacity usage fell 3.5ppt and 2.3ppt, respectively (Figure 5). China's environmental code has weighed on production, especially small-sized enterprises. The outlook readings for production and capacity usage also retreated in October, as stricter environmental control during the winter may further reduce capacity.

SMEs' investment appetite stabilised at a relatively low level. The current performance reading for investment slid 0.8ppt, while the expectations reading remained flat (Figure 6). Recovering industrial profits and easing industrial

Figure 2: All three sub-indices dropped in October

Current performance, expectations and credit sub-indices



Figure 4: Domestic demand weakened

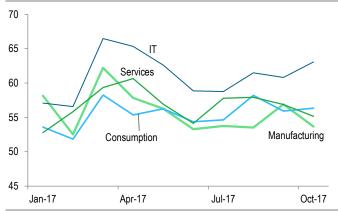
Current performance and expectations sub-indices

80 75 New orders (expectations) 70 65 60 55 New export 50 orders New orders 45 40 Jan-15 Jul-15 Jan-16 Jul-16 Jan-17 Jul-17

Source: Standard Chartered Research

Figure 3: IT outperformed; manufacturing underperformed

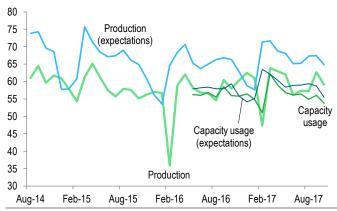
Current performance sub-indices



Source: Standard Chartered Research

Figure 5: Capacity reduction weighed on production

Current performance and expectations sub-indices



Source: Standard Chartered Research



overcapacity pressure towards the end of the year could result in manufacturing investment stabilising, in our view. However, broad expansionary appetite may face a growing risk of slowing given moderating growth momentum. Echoing this, the readings for current and prospective financing and employment softened in October, pointing to a slower pace of expansion in the foreseeable future (Figure 7).

Destocking appears to have started; input price inflation passed through to output prices

There were more signs of destocking in October as the current and expectations readings for both raw-material and finished-goods inventory fell into contractionary territory (Figure 8). Raw-material and finished-goods inventory has fallen for two consecutive months, indicating the start of the destocking process. We believe the inventory cycle will turn into a headwind from a tailwind, with the boost from inventory restocking in H1 likely to fade in H2, which is likely to weigh on industrial production growth.

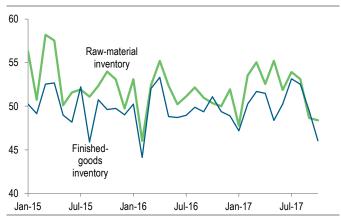
The surge in input prices appears to have been passed through to output prices. Both the current performance and expectations readings for finished-goods prices rose 2.6ppt, whereas input prices rose at a slower pace in October than in September (Figure 9). This adds evidence to our view that higher PPI inflation may gradually pass through to consumer prices and drive up CPI inflation towards 3% in 2018. Profitability has held up so far.

Figure 6: Investment stabilised at a low level

Current performance and expectations sub-indices

62 Financing (expectation) Investment 60 (expectation) 58 56 54 52 Investment 50 Financing 48 Jan-15 Jul-15 Jan-16 Jul-16 Jan-17 Jul-17

Figure 8: Raw-material and finished-goods inventory fell Current performance sub-indices

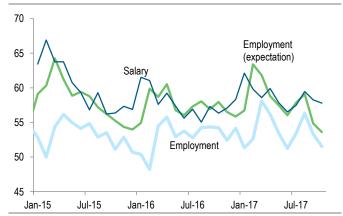


Source: Standard Chartered Research

Source: Standard Chartered Research

Figure 7: The labour market cooled in October

Current performance and expectations sub-indices



Source: Standard Chartered Research

Figure 9: Input price gains passed through to output prices

Current performance sub-indices



Source: Standard Chartered Research



Banks' lending to SMEs set to improve

The credit conditions sub-index edged down 0.7ppt to 52.2 in October, indicating that SMEs' financing conditions remained tough. That said, the State Council decided to support SMEs through tax cuts and targeted RRR cuts in late September, which are likely to provide some support to SMEs' financing conditions over time.

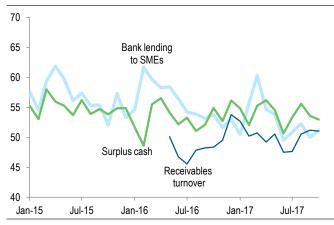
The targeted RRR cuts provide incentives for banks to lend to SMEs Banks' lending to SMEs saw a mild increase. The sub-component reading for bank lending edged up 1.2ppt to 51.2 in October (Figure 10), suggesting a marginal improvement in bank credit access among SMEs. The central bank announced targeted RRR cuts on 30 September for commercial banks that meet the "inclusive finance" criteria (lending to SMEs, agriculture, poverty reduction projects and innovative activity). Given the RRR cuts will be effective only from 2018, this provides incentives for commercial banks to extend credit lines to SMEs over the rest of this year to enjoy a favourable reserve ratio next year.

SMEs' financing conditions generally worsened. Despite the improvement in bank lending access, the component readings for surplus cash and receivables turnover edged down by 0.6ppt and 0.2ppt, respectively, in October (Figure 10), reflecting slightly tighter financing conditions for SMEs.

Funding costs for SMEs remained high. The survey results showed that non-bank financing costs started to rise again in October after a pause in September, while bank financing costs continued to rise, albeit at a slower pace (Figure 11). We believe the authority will continue to keep liquidity tightly balanced and constrain off-balance-sheet lending to strengthen financial stability and deleveraging. This is likely to keep funding costs high for SMEs. However, the proposed reduction in taxes and fees should help lower the financing burden to some extent.

Figure 10: SMEs' credit access improved, but financing conditions generally worsened

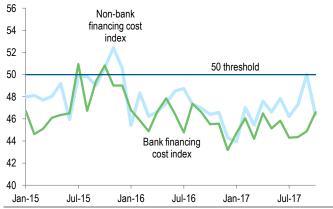
Components measuring credit conditions



Source: Standard Chartered Research

Figure 11: Funding costs for bank financing rose at a slower pace

Bank and non-bank financing cost components (above 50 = improving conditions/falling costs; below 50 = worsening conditions/rising costs)



Source: Standard Chartered Research

23 October 2017



Enterprises are getting used to twoway CNY volatility

Expectations of two-way CNY movement are forming

The CNY saw heightened two-way volatility in September and October, which diversified market expectations. Of over 520 respondents in our October survey, 30% were bullish on CNY appreciation, down from a historical high of 35% in September. Only 14.1% expected CNY depreciation in the near term, slightly up from 14.0% in our last survey. The remaining 56.1% of respondents did not specify either direction or expect two-way swings. As two-way CNY movements have not caused panic in recent months, we believe market conditions are supportive for promoting further exchange-rate reform.

While the majority of SMEs still expect stable energy costs, the outlook appears to have a slightly bullish bias. 28.1% predicted higher energy costs in the near future, up from 27.5% in September, while respondents expecting lower energy costs fell to 7.6% in October from 9.0% in September.

Figure 12: Expectations of two-way CNY movement are forming

% of responses

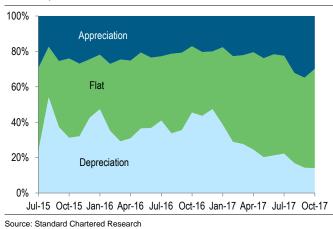
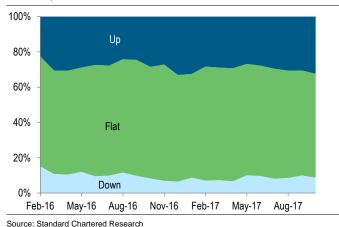


Figure 14: SMEI headline index and sub-indices

Figure 13: Expectations of energy prices turned slightly bullish

% of responses



Oct-16 Nov-16 Dec-16 Jan-17 Feb-17 Mar-17 Apr-17 May-17 Jun-17 Jul-17 Aug-17 Sep-17 Oct-17 Headline index 56.1 55.0 56.0 55.0 56.1 56.3 60.0 58.0 56.9 54.7 57.4 56.2 55.2 Performance sub-index 55.6 55.7 57.7 55.3 53.3 59.8 58.0 57.2 54.4 56.0 57.3 56.6 55.7 Expectations sub-index 59.4 57.0 55.8 56.2 63.5 63.3 61.1 60.0 58.6 60.0 61.4 59.0 57.7 Credit sub-index 53.3 52.3 54.8 53.5 52.1 56.8 53.6 51.0 52.0 53.5 52.9 52.2 54.8

Source: Standard Chartered Research



Disclosures appendix

Analyst Certification Disclosure: The research analyst or analysts responsible for the content of this research report certify that: (1) the views expressed and attributed to the research analyst or analysts in the research report accurately reflect their personal opinion(s) about the subject securities and issuers and/or other subject matter as appropriate; and, (2) no part of his or her compensation was, is or will be directly or indirectly related to the specific recommendations or views contained in this research report. On a general basis, the efficacy of recommendations is a factor in the performance appraisals of analysts.

Global Disclaimer: Standard Chartered Bank and/or its affiliates ("SCB") makes no representation or warranty of any kind, express, implied or statutory regarding this document or any information contained or referred to in the document (including market data or statistical information). The information in this document, current at the date of publication, is provided for information purposes only. It does not constitute any effort and the data of the publication of offer, recommendation or solicitation to any person to enter into any transaction or adopt any hedging, trading or investment strategy, nor does it constitute any prediction of likely future movements in rates or prices, or represent that any such future movements will not exceed those shown in any illustration. The stated price of the securities mentioned herein, if any, is as of the date indicated and is not any representation that any transaction can be effected at this price. SCB does not represent or warrant that this information is accurate or complete. While reasonable care has been taken in preparing this document and data obtained from sources believed to be reliable, no responsibility or liability is accepted for errors of fact or for any opinion expressed herein. This document does not purport to contain all the information an investor may require and the contents of this document may not be suitable for all investors as it has not been prepared with regard to the specific investment objectives or financial situation of any particular person. Any investments discussed may not be suitable for all investors. Users of this document should seek professional advice regarding the appropriateness of investing in any securities, financial instruments or investment strategies referred to in this document and should understand that statements regarding future prospects may not be realised. Opinions, forecasts, assumptions, estimates, derived valuations, projections and price target(s), if any, contained in this document are as of the date indicated and are subject to change at any time without prior notice. Our recommendations are under constant review. The value and income of any of the securities or financial instruments mentioned in this document can fall as well as rise and an investor may get back less than invested. Future returns are not guaranteed, and a loss of original capital may be incurred. Foreign-currency denominated securities and financial instruments are subject to fluctuation in exchange rates that could have a positive or adverse effect on the value, price or income of such securities and financial instruments. Past performance is not indicative of comparable future results and no representation or warranty is made regarding future performance. While we endeavour to update on a reasonable basis the information and opinions contained herein, we are under no obligation to do so and there may be regulatory, compliance or other reasons that prevent us from doing so. Accordingly, information may be available to us which is not reflected in this document, and we may have acted upon or used the information prior to or immediately following its publication. SCB is acting on a principal-to-principal basis and not acting as your advisor, agent or in any fiduciary capacity to you. SCB is not a legal, regulatory, business, investment, financial and accounting and/or tax adviser, and is not purporting to provide any such advice. Independent legal, regulatory, business, investment, financial and accounting and/or tax advice should be sought for any such queries in respect of any investment. SCB and/or its affiliates may have a position in any of the securities, instruments or currencies mentioned in this document. SCB and/or its affiliates or its respective officers, directors, employee benefit programmes or employees, including persons involved in the preparation or issuance of this document may at any time, to the extent permitted by applicable law and/or regulation, be long or short any securities or financial instruments referred to in this document and on the SCB Research website or have a material interest in any such securities or related investments, or may be the only market maker in relation to such investments, or provided advice, investment banking or other services, to issuers of such investments and may have received compensation for these services. SCB has in place policies and procedures and physical information walls between its Research Department and differing public and private business functions to help ensure confidential information, including 'inside' information is not disclosed unless in line with its policies and procedures and the rules of to help ensure confidential information, including 'inside' information is not disclosed unless in line with its policies and procedures and the rules of its regulators. Data, opinions and other information appearing herein may have been obtained from public sources. SCB expressly disclaims responsibility and makes no representation or warranty as to the accuracy or completeness of such information obtained from public sources. SCB also makes no representation or warranty as to the accuracy nor accepts any responsibility for any information or data contained in any third party's website. You are advised to make your own independent judgment (with the advice of your professional advisers as necessary) with respect to any matter contained herein and not rely on this document as the basis for making any trading, hedging or investment decision. SCB accepts no liability and will not be liable for any loss or damage arising directly or indirectly (including special, incidental, consequential, punitive or exemplary damages) from the use of this document, howsoever arising, and including any loss, damage or expense arising from, but not limited to, any defect, error imperfection, fault mistake or inaccuracy with this document, its contents or associated services, or due to any unavailability of the document. error, imperfection, fault, mistake or inaccuracy with this document, its contents or associated services, or due to any unavailability of the document or any part thereof or any contents or associated services. This document is for the use of intended recipients only. In any jurisdiction in which distribution to private/retail customers would require registration or licensing of the distributor which the distributor does not currently have, this document is intended solely for distribution to professional and institutional investors. This communication is subject to the terms and conditions of the SCB Research Disclosure Website available at https://research.sc.com/Portal/Public/TermsConditions. The disclaimers set out at the above web link applies to this communication and you are advised to read such terms and conditions / disclaimers before continuing. Additional information, including analyst certification and full research disclosures with respect to any securities referred to herein, will be available upon request by directing such enquiries to scgr@sc.com or clicking on the relevant SCB research report web link(s) referenced herein.

Country-Specific Disclosures – This document is not for distribution to any person or to any jurisdiction in which its distribution would be prohibited. If you are receiving this document in any of the countries listed below, please note the following:

United Kingdom and European Economic Area: SCB is authorised in the United Kingdom by the Prudential Regulation Authority and regulated by the Financial Conduct Authority and the Prudential Regulation Authority. This communication is not directed at Retail Clients in the European Economic Area as defined by Directive 2004/39/EC. Nothing in this document constitutes a personal recommendation or investment advice as defined by Directive 2004/39/EC. Australia: The Australian Financial Services Licence for Standard Chartered Bank is Licence No: 246833 with the following Australian Registered Business Number (ARBN: 097571778). Australian investors should note that this communication was prepared for "wholesale clients" only and is not directed at persons who are "retail clients" as those terms are defined in sections 761G and 761GA of the Corporations Act 2001 (Cth). Bangladesh: This research has not been produced in Bangladesh. The report has been prepared by the research analyst(s) in an autonomous and independent way, including in relation to SCB. THE SECURITIES MENTIONED IN THIS REPORT HAVE NOT BEEN AND WILL NOT BE REGISTERED IN BANGLADESH AND MAY NOT BE OFFERED OR SOLD IN BANGLADESH WITHOUT PRIOR APPROVAL OF THE REGULATORY AUTHORITIES IN BANGLADESH. Any subsequent action(s) of the Recipient of these research reports in this area should be subject to compliance with all relevant law & regulations of Bangladesh; specially the prevailing foreign exchange control regulations. Botswana: This document is being distributed in Botswana by, and is attributable to, Standard Chartered Bank Botswana Limited which is a financial institution licensed under the Section 6 of the Banking Act CAP 46.04 and is listed in the Botswana Stock Exchange. Brazil: SCB disclosures pursuant to the Securities Exchange Commission of Brazil ("CVM") Instruction 483/10: This research has not been produced in Brazil. The report has been prepared by the research analyst(s) in an autonomous and independent way, including in relation to SCB. THE S



document advises on or facilitates any decision on futures contracts trading, it is being distributed in Hong Kong by, and any part hereof authored by an analyst licensed in Hong Kong is attributable to, Standard Chartered Securities (Hong Kong) Limited 渣打證券(香港)有限公司 which is regulated by the Securities and Futures Commission. **India:** This document is being distributed in India by Standard Chartered Bank, India Branch ("SCB India"). SCB India is a branch of SCB, UK and is licensed by the Reserve Bank of India to carry on banking business in India. SCB India is also registeréd with Securities and Exchange Board of India in its capacity as Merchant Banker, Investment Advisor, Depository Participant, Bankers to an Issue, Custodian etc. For details on group companies operating in India, please visit https://www.sc.com/in/india_result.html. Indonesia: The information in this document is provided for information purposes only. It does not constitute any offer, recommendation or solicitation to any person to enter into any transaction or adopt any hedging, trading or investment strategy, nor does it constitute any prediction of likely future movements in rates or prices or represent that any such future movements will not exceed those shown in any illustration. **Japan:** This document is being distributed to Specified Investors, as defined by the Financial Instruments and Exchange Law of Japan (FIEL), for information only and not for the purpose of soliciting any Financial Instruments Transactions as defined by the FIEL or any Specified Deposits, etc. as defined by the Banking Law of Japan. **Kenya**: Standard Chartered Bank Kenya Limited is regulated by the Central Bank of Kenya. The information in this document is provided for information purposes only. The document is intended for use only by Professional Clients and should not be relied upon by or be distributed to Retail Clients. Korea: This document is being distributed in Korea by, and is attributable to, Standard Chartered Bank Korea Limited which is regulated by the Financial Supervisory Service and Financial Services Commission. Macau: This document is being distributed in Macau Special Administrative Region of the Peoples' Republic of China, and is attributable to, Standard Chartered Bank (Macau Branch) which is regulated by Macau Monetary Authority. **Malaysia**: This document is being distributed in Malaysia by Standard Chartered Bank Malaysia Berhad only to institutional investors or corporate customers. Recipients in Malaysia should contact Standard Chartered Bank Malaysia Berhad in relation to any matters arising from, or in connection with, this document. Mauritius: Standard Chartered Bank (Mauritius) Limited is regulated by both the Bank of Mauritius and the Financial Services Commission in Mauritius. This document should not be construed as investment advice or solicitation to enter into securities transactions in Mauritius as per Securities Act 2005. New Zealand: New Zealand Investors should note that this document was prepared for transactions in Mauritius as per Securities Act 2005. **New Zealand:** New Zealand Investors should note that this document was prepared for "wholesale clients" only within the meaning of section 5C of the Financial Advisers Act 2008. This document is not directed at persons who are "retail clients" as defined in the Financial Advisers Act 2008. NOTE THAT STANDARD CHARTERED BANK (incorporated in England) IS NOT A "REGISTERED BANK" IN NEW ZEALAND UNDER THE RESERVE BANK OF NEW ZEALAND ACT 1989, and it is not therefore regulated or supervised by the Reserve Bank of New Zealand. **Pakistan:** The securities mentioned in this report have not been, and will not be, registered in Pakistan, and may not be offered or sold in Pakistan, without prior approval of the regulatory authorities in Pakistan. **Philippines:** This document may be distributed in the Philippines by, Standard Chartered Bank (Philippines) which is regulated by the Bangko Sentral ng Pilipinas (Telephone No. (+63) 708-7701, Website: www.bsp.gov.ph). This document is for information purposes only and does not constitute, and should not be construed as an offer to sell or distribute in the Philippines securities that are not registered with the Securities and Exchange Commission unless such securities are exempt under Section 9 of the Securities Regulation Code or such offer or sale qualifies as an exempt transaction under Section 10 thereof. **Singapore:** This document is being distributed in Singapore by SCB Singapore branch and/or Standard Chartered Bank (Singapore) Limited, provided that research reports relating to certain products may be distributed only to accredited investors, expert investors or institutional investors, as defined in the Securities and Futures Act, Chapter 289 of Singapore. Recipients in Singapore should contact SCB Singapore branch or Standard Chartered Bank (Singapore) Limited (as the case may be) in relation to any matters arising from, or in connection with, this document. Standard Chartered Bank (Singapore) Limited (as the case may be) in relation to any matters arising from, or in connection with, this document.

South Africa: Standard Chartered Bank, Johannesburg Branch ("SCB Johannesburg Branch") is licensed as a Financial Services Provider in terms of Section 8 of the Financial Advisory and Intermediary Services Act 37 of 2002. SCB Johannesburg Branch is a Registered Credit Provider in terms of the National Credit Act 34 of 2005 under registration number NCRCP4. Thailand: This document is intended to circulate only general information and prepare exclusively for the benefit of Institutional Investors with the conditions and as defined in the Notifications of the Office of the Securities and Exchange Commission relating to the exemption of investment advisory service, as amended and supplemented from time to time. It is not intended to provide for the public. UAE: For residents of the UAE – Standard Chartered Bank UAE does not provide financial analysis or consultation services in or into the UAE within the meaning of UAE Securities and Commodities Authority Decision No. 48/r of 2008 concerning financial consultation and financial analysis. **UAE (DIFC):** Standard Chartered Bank, Dubai International Financial Centre (SCB DIFC) having its offices at Dubai International Financial Centre, Building 1, Gate Precinct, P.O. Box 999, Dubai, UAE is a branch of Standard Chartered Bank and is regulated by the Dubai Financial Services Authority ("DFSA"). This document is intended for use only by Professional Clients and is not directed at Retail Clients as defined by the DFSA Rulebook. In the DIFC we are authorized to provide financial services only to clients who qualify as Professional Clients and Market Counterparties and not to Retail Clients. As a Professional Client you will not be given the higher retail client protection and compensation rights and if you use your right to be classified as a Retail Client we will be unable to provide financial services and products to you as we do not hold the required license to undertake such activities. United States: Except for any documents relating to foreign exchange, FX or global FX, Rates or Commodities, distribution of this document in the United States or to US persons is intended to be solely to major institutional investors as defined in Rule 15a-6(a)(2) under the US Securities Exchange Act of 1934. All US persons that receive this major institutional investors as defined in Rule 15a-6(a)(2) under the US Securities Exchange Act of 1934. All US persons that receive this document by their acceptance thereof represent and agree that they are a major institutional investor and understand the risks involved in executing transactions in securities. Any US recipient of this document wanting additional information or to effect any transaction in any security or financial instrument mentioned herein, must do so by contacting a registered representative of Standard Chartered Securities (North America) Inc., 1095 Avenue of the Americas, New York, N.Y. 10036, US, tel + 1 212 667 0700. WE DO NOT OFFER OR SELL SECURITIES TO U.S. PERSONS UNLESS EITHER (A) THOSE SECURITIES ARE REGISTERED FOR SALE WITH THE U.S. SECURITIES AND EXCHANGE COMMISSION AND WITH ALL APPROPRIATE U.S. STATE AUTHORITIES; OR (B) THE SECURITIES OR THE SPECIFIC TRANSACTION QUALIFY FOR AN EXEMPTION UNDER THE U.S. FEDERAL AND STATE SECURITIES LAWS NOR DO WE OFFER OR SELL SECURITIES TO U.S. PERSONS UNLESS (i) WE, OUR AFFILIATED COMPANY AND THE APPROPRIATE PERSONNEL ARE PROPERLY REGISTERED OR LICENSED TO CONDUCT BUSINESS; OR (ii) WE, OUR AFFILIATED COMPANY AND THE APPROPRIATE PERSONNEL QUALIFY FOR EXEMPTIONS UNDER APPLICABLE U.S. FEDERAL AND STATE LAWS. Any documents relating to foreign exchange, FX or global FX, Rates or Commodities to US Persons, Guaranteed Affiliates, or Conduit Affiliates (as those terms are defined by any Commodity Futures Trading Commission rule, interpretation, guidance, or other such publication) are intended to be distributed only to Eligible Contract Participants are defined in Section 1a(18) of the Commodity Exchange Act. Zambia: Standard Chartered Bank Zambia Plc (SCB Zambia) is licensed and registered as a commercial bank of the Commodity Exchange Act. **Zambia**: Standard Chartered Bank Zambia Plc (SCB Zambia) is licensed and registered as a commercial bank under the Banking and Financial Services Act Cap 387 of the laws of Zambia and as a dealer under the Securities Act, No. 41 of 2016. SCB Zambia is regulated by the Bank of Zambia, the Lusaka Stock Exchange and the Securities and Exchange Commission.

© Copyright 2017 Standard Chartered Bank and its affiliates. All rights reserved. All copyrights subsisting and arising out of all materials, text, articles and information contained herein is the property of Standard Chartered Bank and/or its affiliates, and may not be reproduced, redistributed, amended, modified, adapted, transmitted in any form, or translated in any way without the prior written permission of Standard Chartered Bank.

Document approved by

Shuang Ding

Head, Greater China Economic Research

Document is released at 08:11 GMT 23 October 2017