

# weekly market view

macro strategy | 14 September 2018

This reflects the views of the Wealth Management Group

#### **Editorial**

### The US economy powers on

- The continued strength in the US economy supports our preference for equities, especially in the US. The pick-up in wage growth is a risk as it could hasten Fed rate hikes.
- Equities: Our preference for the US technology sector got support from easing regulatory concerns and new product launches. Asian equities remain hostage to US-China trade spat.
- Bonds: Although US Treasury yields rebounded after strong US jobs data, we expect further gains to be limited as long-term inflation expectations remain anchored.
- FX: Emerging Market currencies could extend their recovery near-term amid renewed expectation of US-China trade talks.

#### What's new?

- weeks suggests that the growth acceleration seen in H1 following last year's tax cuts is likely to sustain through the rest of the year. The latest employment report showed 201,000 net new jobs created in August, matching the average monthly pace since 2011. Together with the sustained pick-up in wage growth (strongest since 2009), the jobs report portends continued strength in domestic consumption. Meanwhile, small business optimism and job openings surged to record highs. The strength in the underlying economy, despite political and global trade uncertainties, is a key factor behind our bullish view on equities and our preference for US stocks. However, the data also underscores a tightening labour market, which carries the risk of a faster pace of Fed rate hikes in 2019.
- Renewed hopes of US-China trade talks. The US offer for a new round of talks with China to resolve their trade disputes has helped stabilise EM assets. However, cautious sentiment prevails, given President Trump's earlier comments to impose tariffs on all imports from China. In Hong Kong and China, where equity indices have fallen more than 20% from their January peaks, defensive and domestic-focussed sectors have been more resilient. The telecom sector could benefit from the potential merger of two industry leaders. We remain positive on China stocks amid efforts to stabilise growth. Hang Seng China Enterprise index faces resistance 2.5% above current level.
- EUR tests resistance after ECB; USD slips as EMs stabilise. EUR/USD continued to test resistance just above 1.17 after the ECB confirmed it would end bond purchases by year-end. We expect the pair to peak ahead of 1.1850 before another test of the 1.15 support. The USD index slipped to initial support of 94.4 after China accepted US invitation for trade talks and optimism among key EU members for a more structured Brexit. Turkey's surprise 625bps rate hike also provided support for TRY and other EM currencies vs. the USD. We continue to view the recent softness in USD as a consolidation period prior to at least one more rally. Initial support for the USD index lies around 93.65.

#### What we are watching

• **Brexit plans.** The GBP bounced amid talks of a softer Brexit deal. However, PM May faces opposition within her party.

Contents	
The US economy powers on	1
What does this mean for investors?	2
Top client questions	3
Market performance summary	4
Economic & Market Calendar	5
Disclosure Appendix	6

Sustained US job creation continues to support consumption; accelerating wage growth is a risk US monthly net new jobs, annual rise in hourly wages



Source: Bloomberg, Standard Chartered

## The USD has consolidated recently, but has strong support around 93.65

USD (DXY) index



Source: Bloomberg, Standard Chartered

#### Steve Brice

Chief Investment Strategist

#### Clive McDonnell

Head, Equity Investment Strategy

#### **Manpreet Gill**

Head, FICC Investment Strategy

#### Arun Kelshiker, CFA

Head, Portfolio Strategy

#### Audrey Goh, CFA Senior Cross-asset Strategist

Daniel Law OFA

#### Daniel Lam, CFA

Senior Cross-asset Strategist

#### **Belle Chan**

Senior Investment Strategist

#### Rajat Bhattacharya

Senior Investment Strategist

#### Francis Lim

Senior Investment Strategist

#### Abhilash Narayan Investment Strategist

Cedric Lam

#### Investment Strategist

Trang Nguyen
Portfolio Strategist

#### DJ Cheong

Investment Strategist



#### What does this mean for investors?

Global stocks rebounded, with Developed Markets leading gains, while Emerging Markets stabilised amid easing concerns about US-China trade dispute. EM USD government bonds rebounded, while the USD weakened, primarily against the GBP and EUR.

#### **Equities: US technology and banking sectors recover**

- The US technology sector has recovered from February's sell-off, rising c. 20% from that month's lows. Sentiment has recovered as concerns over new regulations targeting social media companies have eased following the industry leaders' testimony to the US Senate intelligence committee. Additionally, new product launches by a sector leader have also been well received, sustaining earnings growth expectations for the sector. This supports our preference for the sector within the US.
- US banks have rallied c.7% from their June lows, benefiting from a rise in US Treasury yields amid strong job reports and pick-up in hourly wages, which cemented the prospect of further Fed rate hikes. We remain positive on US banks as they tend to be among the beneficiaries in the early stage of rate hikes. In the near term, investors are likely to watch hurricane Florence for any impact on the insurance sector due to a potential spike in claims.
- Large-cap UK equities have recently come under pressure as
  the likelihood of a Brexit deal at the November UK-EU summit
  boosted the GBP a negative for large-cap UK equities that
  generate a significant portion of their sales overseas. In contrast,
  the domestic-focused FTSE 250 index of small- and mid-cap
  companies outperformed the large cap by 4% in the past month.
  UK equities remain a core holding amid strong commodity prices,
  although Brexit outcome remains a key risk.

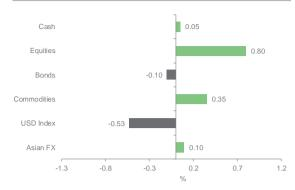
#### Bonds: Strong US job report lifts Treasury yields

- Strong US data lifts Treasury yields. 10-year US Treasury yields rose by nearly 10bps on the back of strong US job and wage data. Stronger-than-expected wage growth led to the market pricing in a faster pace of Fed rate hikes. Though we expect two more rate hikes this year and three more in 2019, we believe the 10-year US Treasury yield is likely to remain capped at around 3.25% over the next 12 months as long-term inflation expectations remain relatively well-anchored. However, accelerating US wage growth, if sustained, would be a key risk.
- Oil drives High Yield bond performance. US High Yield (HY) bonds delivered strong performance as yield premiums compressed, helping offset rising Treasury yields. A rise in oil prices, owing to concerns about lower US inventories, likely helped energy sector bonds. However, the recent rally has, if anything, amplified valuation concerns, which holds us back from turning more positive on the sub-asset class.

#### FX: INR depreciates to a record low vs. USD

• INR catches up with other EM currencies. The INR is the latest EM currency to weaken sharply. It depreciated to a new record low vs. the USD amid continued worsening of India's current account deficit, partly due to rising oil prices. However, bond and equity market flows have stabilised this quarter after significant outflows in Q2. Also, after allowing INR to weaken over the past month in line with other EM currencies, policymaker comments suggest efforts to reduce excessive volatility are now more likely. We believe India, like most other Asian economies, is relatively more resilient to EM uncertainties given stronger fundamentals. (See page 3 for more)

#### Benchmark (USD) performance w/w\*



\*Week of 06 September 2018 to 13 September 2018 Source: MSCI, JP Morgan, DJ-UBS, Citigroup, Bloomberg, Standard Chartered (Indices used are JP Morgan Cash, MSCI AC World TR, Citi World Big, DJ-UBS Commodity, DXY and ADXY)

#### EM equity market technical indicators remain weak Technical levels of key market indicators as on 13 Sept.

Index	Spot	1st support	1st resistance	Short- term trend
S&P500	2,904	2,860	2,916	<b>^</b>
STOXX 50	3,334	3,262	3,360	<b>3</b>
FTSE 100	7,282	7,128	7,477	<b>3</b>
Nikkei 225	23,048	22,170	23,050	71
Shanghai Comp	2,687	2,630	2,805	<b>3</b>
Hang Seng	27,014	25,150	28,000	<b>3</b>
MSCI Asia ex-Japan	640	618	662	•
MSCI EM	1,018	980	1,060	•
Brent (ICE)	78	75	81	71
Gold	1,203	1,182	1,212	2
UST 10Y Yield	2.97	2.80	3.13	71

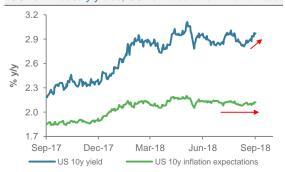
Source: Trading Central, Standard Chartered Note: Arrows represent short-term trend opinions

## US technology and banking sector equities have recovered from sell-offs earlier in the year S&P500 technology and bank sector indices



Source: JPMorgan, Bloomberg, Standard Chartered

## US bond yields have risen on strong data, although long-term inflation expectations have barely changed US 10Y Treasury yields, US 10Y breakeven inflation rate



Source: Bloomberg, Standard Chartered



### **Top client questions**

#### Q1. What is the outlook for CNY, INR following recent declines?

The CNY and INR have weakened 6.8% and 14.5% YTD amid a 5.1% gain in the USD Index (DXY) over the same period. Emerging Market currencies have broadly been under pressure as a strong USD has acted as a magnet for capital flows into the US in a rising rate environment. 'Safe-haven' demand for the USD has also risen amid ongoing trade tensions and declining USD liquidity globally.

INR has been one of the weakest performers in 2018 due to a combination of outflows and structural issues:

- A persistent and worsening trade deficit that has been exacerbated by rising oil prices
- Official comments suggesting a relaxed attitude towards INR depreciation
- Foreign investors selling Indian bonds and equities as USDbased returns have become less attractive

The current issue is one of confidence and control, in our view. We believe authorities have already realised the need to address the underlying problems to prevent further decline in the INR. PM Modi is expected to discuss economic scenarios this weekend and the market anticipates some measures targeting the current account deficit, inflation and investment flows. This speculation has already had a positive impact with the USD/INR falling over 1.5% from the record high around 72.90 earlier this week.

In addition, we will be watching for signs of inflationary pressure as a result of INR weakness. A threat to the MPC's 4% inflation threshold could raise the expectation of an early interest rate hike. As long as the US economy continues to outperform global markets, the Fed is likely to maintain its path of rate hikes. Combined with President Trump's continued aggressive stance on trade and sanctions, we continue to expect EM FX to weaken broadly, with only occasional waves of relief. We expect the INR will follow the same pattern.

The USD/CNY has stabilised following the more-than-10% rally that peaked above 6.95. The likely drivers behind CNY weakness are a mixture of domestic and external factors:

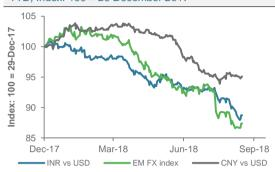
- Deleveraging of the economy to reduce systemic risks
- Recalibration of domestic productivity and more effective capital investment that requires stabilisation of employment
- Addressing the challenges posed by Trump's aggressive and China-focused trade tariffs

While domestic economic rebalancing continues, we expect narrowly focused monetary and fiscal accommodation, along with controlled currency flexibility, as the main response to the US tariff strategy. The trade talks will show if the US is keen to "make a deal" or if the Sino-US dispute will be longer-lasting and increasingly combative. The USD/CNY's moves since trade talks were mooted suggests that the market remains cautious of an imminent result. Although further weakness in CNY is possible, we believe the authorities will want to control the pace of any future depreciation, using multiple levers in order to pre-empt capital outflows on the scale experienced in 2015.

Overall, we believe that ongoing pressure on EM FX is largely dependent upon Trump's trade strategy. Both INR and CNY are expected to weaken further in the event of an escalation, but would likely be controlled robustly to ensure the pace of depreciation does not threaten significant outflows. Any abatement or reversal of Trump's strategy would be positive for both currencies.

## The CNY has outperformed other EM currencies in this year's EM FX drawdown, while the INR has closely tracked EM currencies

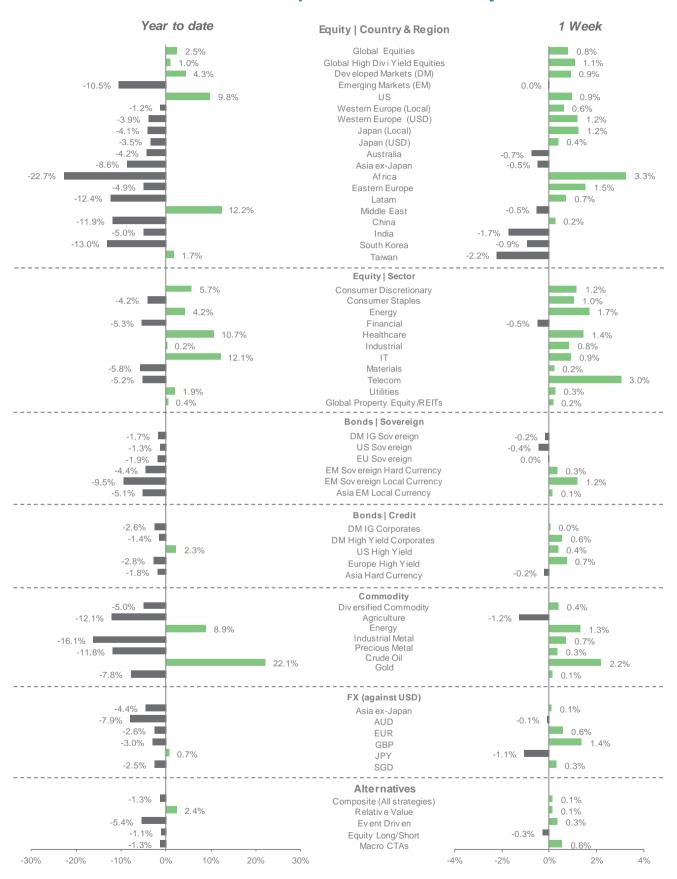
Relative performance of CNY, INR and EM currencies YTD: Index: 100 = 29 December 2017



Source: JP Morgan, Bloomberg, Standard Chartered



## Market performance summary\*



\*Performance in USD terms unless otherwise stated, YTD period from 31 December 2017 to 13 September 2018, 1 week period: 06 September 2018 to 13 September 2018

Sources: MSCI, JP Morgan, Barclays Capital, Citigroup, Dow Jones, HFRX, FTSE, Bloomberg, Standard Chartered



### **Economic & Market Calendar**

	Event	Next Week	Date	Period	Expected	Prior
WED	JN	Exports y/y	19-Sep-18	Aug	5.5%	3.9%
	UK	CPI Core y/y	19-Sep-18	Aug	_	1.9%
	US	Housing Starts	19-Sep-18	Aug	1232k	1168k
	US	Building Permits	19-Sep-18	Aug	1313k	1303k
	JN	BOJ Policy Balance Rate	19-Sep-18	19-Sep	-	-0.1%
THUR	UK	Retail Sales Ex Auto Fuel y/y	20-Sep-18	Aug	_	3.7%
	EC	Consumer Confidence	20-Sep-18	Sep A	-2	-1.9
	US	Existing Home Sales	20-Sep-18	Aug	5.35m	5.34m
	SA	SARB Announce Interest Rate	20-Sep-18	20-Sep	6.5%	6.5%
	JN	Natl CPI Ex Fresh Food, Energy y/y	21-Sep-18	Aug	-	0.3%
FRI/SAT	GE	Markit/BME Germany Composite PMI	21-Sep-18	Sep P	55.0	55.6
	EC	Markit Eurozone Manufacturing PMI	21-Sep-18	Sep P	54.6	54.6
	EC	Markit Eurozone Services PMI	21-Sep-18	Sep P	54.5	54.4
	EC	Markit Eurozone Composite PMI	21-Sep-18	Sep P	54.4	54.5

	Event	This Week	Date	Period	Actual	Prior
MOM	СН	PPI y/y	10-Sep-18	Aug	4.1%	4.6%
	СН	CPI y/y	10-Sep-18	Aug	2.3%	2.1%
	UK	Industrial Production y/y	10-Sep-18	Jul	0.9%	1.1%
	EC	Sentix Investor Confidence	10-Sep-18	Sep	12.0	14.7
TUE	EC	ZEW Survey Expectations	11-Sep-18	Sep	-7.2	-11.1
WED	IN	CPI YoY	12-Sep-18	Aug	3.7%	4.2%
	IN	Industrial Production y/y	12-Sep-18	Jul	6.6%	6.9%
>	US	PPI Ex Food and Energy y/y	12-Sep-18	Aug	2.3%	2.7%
~	JN	PPI YoY	13-Sep-18	Aug	3.0%	3.0%
	UK	Bank of England Bank Rate	13-Sep-18	13-Sep	0.75%	0.75%
THUR	TU	One-Week Repo Rate	13-Sep-18	13-Sep	24.0%	17.75%
	EC	ECB Main Refinancing Rate	13-Sep-18	13-Sep	0.0%	0.0%
	US	CPI Ex Food and Energy y/y	13-Sep-18	Aug	2.2%	2.4%
FRI/SAT	СН	Retail Sales y/y	14-Sep-18	Aug	_	8.8%
	СН	Industrial Production y/y	14-Sep-18	Aug	_	6.0%
	СН	Fixed Assets Ex Rural YTD y/y	14-Sep-18	Aug	-	5.5%
	US	Retail Sales Ex Auto and Gas	14-Sep-18	Aug	-	0.6%
	US	Industrial Production m/m	14-Sep-18	Aug	-	0.1%
	US	U. of Mich. Sentiment	14-Sep-18	Sep P	-	96.2

Previous data are for the preceding period unless otherwise indicated

Data are % change on previous period unless otherwise indicated

P - preliminary data, F - final data, sa - seasonally adjusted

y/y - year-on-year, m/m - month-on-month

Source: Bloomberg, Standard Chartered; key indicators highlighted in blue



### **Disclosure Appendix**

#### THIS IS NOT A RESEARCH REPORT AND HAS NOT BEEN PRODUCED BY A RESEARCH UNIT.

This document is not research material and it has not been prepared in accordance with legal requirements designed to promote the independence of investment research and is not subject to any prohibition on dealing ahead of the dissemination of investment research. This document does not necessarily represent the views of every function within Standard Chartered Bank, particularly those of the Global Research function.

Standard Chartered Bank is incorporated in England with limited liability by Royal Charter 1853 Reference Number ZC18. The Principal Office of the Company is situated in England at 1 Basinghall Avenue, London, EC2V 5DD. Standard Chartered Bank is authorised by the Prudential Regulation Authority and regulated by the Financial Conduct Authority and Prudential Regulation Authority.

Banking activities may be carried out internationally by different Standard Chartered Bank branches, subsidiaries and affiliates (collectively "SCB") according to local regulatory requirements. With respect to any jurisdiction in which there is a SCB entity, this document is distributed in such jurisdiction by, and is attributable to, such local SCB entity. Recipients in any jurisdiction should contact the local SCB entity in relation to any matters arising from, or in connection with, this document. Not all products and services are provided by all SCB entities.

This document is being distributed for general information only and it does not constitute an offer, recommendation or solicitation to enter into any transaction or adopt any hedging, trading or investment strategy, in relation to any securities or other financial instruments. This document is for general evaluation only, it does not take into account the specific investment objectives, financial situation or particular needs of any particular person or class of persons and it has not been prepared for any particular person or class of persons.

Investment involves risks. The prices of investment products fluctuate, sometimes dramatically. The price of investment products may move up or down, and may become valueless. It is as likely that losses will be incurred rather than profit made as a result of buying and selling investment products. You should not rely on any contents of this document in making any investment decisions. Before making any investment, you should carefully read the relevant offering documents and seek independent legal, tax and regulatory advice. In particular, we recommend you to seek advice regarding the suitability of the investment product, taking into account your specific investment objectives, financial situation or particular needs, before you make a commitment to purchase the investment product.

Opinions, projections and estimates are solely those of SCB at the date of this document and subject to change without notice. Past performance is not indicative of future results and no representation or warranty is made regarding future performance. Any forecast contained herein as to likely future movements in rates or prices or likely future events or occurrences constitutes an opinion only and is not indicative of actual future movements in rates or prices or actual future events or occurrences (as the case may be). This document has not been and will not be registered as a prospectus in any jurisdiction and it is not authorised by any regulatory authority under any regulations.

SCB makes no representation or warranty of any kind, express, implied or statutory regarding, but not limited to, the accuracy of this document or the completeness of any information contained or referred to in this document. This document is distributed on the express understanding that, whilst the information in it is believed to be reliable, it has not been independently verified by us. SCB accepts no liability and will not be liable for any loss or damage arising directly or indirectly (including special, incidental or consequential loss or damage) from your use of this document, howsoever arising, and including any loss, damage or expense arising from, but not limited to, any defect, error, imperfection, fault, mistake or inaccuracy with this document, its contents or associated services, or due to any unavailability of the document or any part thereof or any contents.

SCB, and/or a connected company, may at any time, to the extent permitted by applicable law and/or regulation, be long or short any securities, currencies or financial instruments referred to on this document or have a material interest in any such securities or related investment, or may be the only market maker in relation to such investments, or provide, or have provided advice, investment banking or other services, to issuers of such investments. Accordingly, SCB, its affiliates and/or subsidiaries may have a conflict of interest that could affect the objectivity of this document. This document must not be reproduced, forwarded or otherwise made available to any other person without the express written consent of SCB, nor should it be distributed into any other jurisdiction unless permitted by the local laws and regulations of that jurisdiction. Neither SCB nor any of its directors, employees or agents accept any liability whatsoever for the actions of third parties in this respect.

Copyright: Standard Chartered Bank 2018. Copyright in all materials, text, articles and information contained herein is the property of, and may only be reproduced with permission of an authorised signatory of, Standard Chartered Bank. Copyright in materials created by third parties and the rights under copyright of such parties are hereby acknowledged. Copyright in all other materials not belonging to third parties and copyright in these materials as a compilation vests and shall remain at all times copyright of Standard Chartered Bank and should not be reproduced or used except for business purposes on behalf of Standard Chartered Bank or save



with the express prior written consent of an authorised signatory of Standard Chartered Bank. All rights reserved. © Standard Chartered Bank 2018.

Standard Chartered Private Bank is the private banking division of SCB. Private banking activities may be carried out internationally by different SCB legal entities and affiliates according to local regulatory requirements. Not all products and services are provided by all SCB branches, subsidiaries and affiliates. Some of the SCB entities and affiliates only act as representatives of the Standard Chartered Private Bank, and may not be able to offer products and services, or offer advice to clients. They serve as points of contact only.

#### **Country Specific Disclosures**

Botswana: This document is being distributed in Botswana by, and is attributable to, Standard Chartered Bank Botswana Limited which is a financial institution licensed under the Section 6 of the Banking Act CAP 46.04 and is listed in the Botswana Stock Exchange.

China – Hong Kong: In Hong Kong, this document, except for any portion advising on or facilitating any decision on futures contracts trading, is distributed by Standard Chartered Bank (Hong Kong) Limited ("SCBHK"), a subsidiary of Standard Chartered Bank. SCBHK has its registered address at 32/F, Standard Chartered Bank Building, 4-4A Des Voeux Road Central, Hong Kong and is regulated by the Hong Kong Monetary Authority and registered with the Securities and Futures Commission ("SFC") to carry on Type 1 (dealing in securities), Type 4 (advising on securities), Type 6 (advising on corporate finance) and Type 9 (asset management) regulated activity under the Securities and Futures Ordinance (Cap. 571) ("SFO") (CE No. AJI614). The contents of this document have not been reviewed by any regulatory authority in Hong Kong and you are advised to exercise caution in relation to any offer set out herein. If you are in doubt about any of the contents of this document, you should obtain independent professional advice. Any product named herein may not be offered or sold in Hong Kong by means of any document at any time other than to "professional investors" as defined in the SFO and any rules made under that ordinance. In addition, this document may not be issued or possessed for the purposes of issue, whether in Hong Kong or elsewhere, and any interests may not be disposed of, to any person unless such person is outside Hong Kong or is a "professional investor" as defined in the SFO and any rules made under that ordinance, or as otherwise may be permitted by that ordinance. In Hong Kong, Standard Chartered Private Bank is the private banking division of Standard Chartered Bank (Hong Kong) Limited.

China - Mainland: This document is being distributed in China by, and is attributable to, Standard Chartered Bank (China) Limited which is mainly regulated by China Banking Regulatory Commission (CBRC), State Administration of Foreign Exchange (SAFE), and People's Bank of China (PBOC).

Ghana: Standard Chartered Bank Ghana Limited accepts no liability and will not be liable for any loss or damage arising directly or indirectly (including special, incidental or consequential loss or damage) from your use of these documents. Past performance is not indicative of future results and no representation or warranty is made regarding future performance. You should seek advice from a financial adviser on the suitability of an investment for you, taking into account these factors before making a commitment to invest in an investment. To unsubscribe from receiving further updates, please click <a href="here">here</a>. Please do not reply to this email. Call our Priority Banking on 0302610750 for any questions or service queries. You are advised not to send any confidential and/or important information to the Bank via e-mail, as the Bank makes no representations or warranties as to the security or accuracy of any information transmitted via e-mail. The Bank shall not be responsible for any loss or damage suffered by you arising from your decision to use e-mail to communicate with the Bank.

India: Standard Chartered Bank is registered with Securities and Exchange Board of India as an Investment Advisor (Registration Number: INA000002249) under the Securities and Exchange Board of India (Investment Advisers) Regulations, 2013. You can avail of investment advisory services of Standard Chartered Bank only upon (i) executing separate documents with the Investment Advisory Group of Standard Chartered Bank for availing 'Investment Advice' (as defined in the Securities and Exchange Board of India (Investment Advisers) Regulations, 2013); and (ii) paying specific fees (if applied by Standard Chartered Bank ) for such 'Investment Advice'. Standard Chartered Bank acts as a distributor of mutual funds and referrer of other third party financial products, for which Standard Chartered Bank receives commission / referral fees from the product provider.

Jersey: In Jersey, Standard Chartered Private Bank is the Registered Business Name of the Jersey Branch of Standard Chartered Bank. The Jersey Branch of Standard Chartered Bank is regulated by the Jersey Financial Services Commission. Copies of the latest audited accounts of Standard Chartered Bank are available from its principal place of business in Jersey: PO Box 80, 15 Castle Street, St Helier, Jersey JE4 8PT. Standard Chartered Bank is incorporated in England with limited liability by Royal Charter in 1853 Reference Number ZC 18. The Principal Office of the Company is situated in England at 1 Basinghall Avenue, London, EC2V 5DD. Standard Chartered Bank is authorised by the Prudential Regulation Authority and regulated by the Financial Conduct Authority and Prudential Regulation Authority. The Jersey Branch of Standard Chartered Bank is also an authorised financial services provider under license number 44946 issued by the Financial Services Board of the Republic of South Africa. Jersey is not part of the United Kingdom and all business transacted with Standard Chartered Bank, Jersey Branch and other Standard Chartered Group Offices outside of the United Kingdom, are not subject to some or any of the investor protection and compensation schemes available under United Kingdom law.



Kenya: Investment Products and Services are distributed by Standard Chartered Investment Services Limited, a wholly owned subsidiary of Standard Chartered Bank Kenya Limited (Standard Chartered Bank/the Bank) that is licensed by the Capital Markets Authority as a Fund Manager. Standard Chartered Bank Kenya Limited is regulated by the Central Bank of Kenya.

Malaysia: This document is being distributed in Malaysia by Standard Chartered Bank Malaysia Berhad. Recipients in Malaysia should contact Standard Chartered Bank Malaysia Berhad in relation to any matters arising from, or in connection with, this document.

Singapore SCBSL: This document is being distributed in Singapore by, and is attributable to, Standard Chartered Bank (Singapore) Limited ("SCBSL"). Recipients in Singapore should contact SCBSL in relation to any matters arising from, or in connection with, this document. SCBSL is an indirect wholly-owned subsidiary of Standard Chartered Bank and is licensed to conduct banking business in Singapore under the Singapore Banking Act, Chapter 19. IN RELATION TO ANY FIXED INCOME AND STRUCTURED SECURITIES REFERRED TO IN THIS DOCUMENT (IF ANY), THIS DOCUMENT TOGETHER WITH THE ISSUER DOCUMENTATION SHALL BE DEEMED AN INFORMATION MEMORANDUM (AS DEFINED IN SECTION 275 OF THE SECURITIES AND FUTURES ACT, CHAPTER 289 ("SFA"). IT IS INTENDED FOR DISTRIBUTION TO ACCREDITED INVESTORS, AS DEFINED IN SECTION 4A OF THE SFA, OR ON TERMS THAT THE SECURITIES MAY ONLY BE ACQUIRED AT A CONSIDERATION OF NOT LESS THAN \$\$200,000 (OR ITS EQUIVALENT IN A FOREIGN CURRENCY) FOR EACH TRANSACTION. Further, in relation to fixed income and structured securities mentioned (if any), neither this document nor the Issuer Documentation have been, and will not be, registered as a prospectus with the Monetary Authority of Singapore under the SFA. Accordingly, this document and any other document or material in connection with the offer or sale, or invitation for subscription or purchase, of the product may not be circulated or distributed, nor may the product be offered or sold, or be made the subject of an invitation for subscription or purchase, whether directly or indirectly, to persons other than a relevant person pursuant to section 275(1) of the SFA, or any person pursuant to section 275(1A) of the SFA, and in accordance with the conditions, specified in section 275 of the SFA, or pursuant to, and in accordance with the conditions of, any other applicable provision of the SFA. Singapore dollar deposits of non-bank depositors are insured by the Singapore Deposit Insurance Corporation, for up to \$\$50,000 in aggregate per depositor per Scheme member by law. Foreign currency deposits, dual currency investments, structured deposits and other investment products are not insured.

Singapore SCB, Singapore Branch: This document is being distributed in Singapore by SCB, Singapore branch only to accredited investors, expert investors or institutional investors, as defined in the Securities and Futures Act, Chapter 289 of Singapore. Recipients in Singapore should contact SCB, Singapore branch in relation to any matters arising from, or in connection with, this document. In Singapore, Standard Chartered Private Bank is the Private Banking division of SCB, Singapore branch. SCB, Singapore branch (Registration No. S16FC0027L) (GST Registration No.: MR-8500053-0) is licensed to conduct banking business under the Banking Act, Chapter 19 of Singapore. IN RELATION TO ANY FIXED INCOME AND STRUCTURED SECURITIES REFERRED TO IN THIS DOCUMENT (IF ANY), THIS DOCUMENT TOGETHER WITH THE ISSUER DOCUMENTATION SHALL BE DEEMED AN INFORMATION MEMORANDUM (AS DEFINED IN SECTION 275 OF THE SFA). IT IS INTENDED FOR DISTRIBUTION TO ACCREDITED INVESTORS, AS DEFINED IN SECTION 4A OF THE SFA. Further, in relation to fixed income and structured securities mentioned (if any), neither this document nor the Issuer Documentation have been, and will not be, registered as a prospectus with the Monetary Authority of Singapore under the SFA. Accordingly, this document and any other document or material in connection with the offer or sale, or invitation for subscription or purchase, of the product may not be circulated or distributed, nor may the product be offered or sold, or be made the subject of an invitation for subscription or purchase, whether directly or indirectly, to persons other than a relevant person pursuant to section 275(1) of the SFA, and in accordance with the conditions, specified in section 275 of the SFA, or pursuant to, and in accordance with the conditions of, any other applicable provision of the SFA. Singapore dollar deposits of non-bank depositors are insured by the Singapore Deposit Insurance Corporation, for up to S\$50,000 in aggregate per depositor per Scheme member by law. Foreign currency deposits, dual currency investments, structured deposits and other investment products are not insured. In relation to any collective investment schemes referred to in this document (if any), this document is for general information purposes only and is not an offering document or prospectus (as defined in the SFA). This document is not, nor is it intended to be (i) an offer or solicitation of an offer to buy or sell any financial product; or (ii) an advertisement of an offer or intended offer of any financial product.

Thailand: Please study the Scheme Information Documents carefully e.g. investment policy, risks, fund performance before investing.

UAE: DIFC - Standard Chartered Bank, Dubai International Financial Centre (SCB DIFC) having its offices at Dubai International Financial Centre, Building 1, Gate Precinct, P.O. Box 999, Dubai, UAE is a branch of Standard Chartered Bank and is regulated by the Dubai Financial Services Authority ("DFSA"). This document is intended for use only by Professional Clients and is not directed at Retail Clients as defined by the DFSA Rulebook. In the DIFC we are authorized to provide financial services only to clients who qualify as Professional Clients and Market Counterparties and not to Retail Clients. As a Professional Client you will not be given the higher retail client protection and compensation rights and if you use your right to be classified as a Retail Client we will be unable to provide financial services and products to you as we do not hold the required license to undertake such activities. For Islamic transactions, we are acting under the supervision of our Shariah Supervisory Committee. Relevant information on our Shariah Supervisory Committee is currently available on the Standard Chartered Bank website in the Islamic banking section here.



UAE: For residents of the UAE – Standard Chartered Bank UAE does not provide financial analysis or consultation services in or into the UAE within the meaning of UAE Securities and Commodities Authority Decision No. 48/r of 2008 concerning financial consultation and financial analysis.

Uganda: Our Investment products and services are distributed by Standard Chartered Bank Uganda Limited, which is licensed by the Capital Markets Authority as an investment adviser.

United Kingdom: Standard Chartered Bank (trading as Standard Chartered Private Bank) is an authorised financial services provider (licence number 45747) in terms of the South African Financial Advisory and Intermediary Services Act, 2002.

Zambia: This document is distributed by Standard Chartered Bank Zambia Plc, a company incorporated in Zambia and registered as a commercial bank and licensed by the Bank of Zambia under the Banking and Financial Services Act Chapter 387 of the Laws of Zambia.

#### Market Abuse Regulation (MAR) Disclaimer

Standard Chartered Bank is incorporated in England with limited liability by Royal Charter 1853 Reference Number ZC18. The Principal Office of the Company is situated in England at 1 Basinghall Avenue, London, EC2V 5DD. Standard Chartered Bank is authorised by the Prudential Regulation Authority and regulated by the Financial Conduct Authority and Prudential Regulation Authority. Banking activities may be carried out internationally by different Standard Chartered Bank branches, subsidiaries and affiliates (collectively "SCB") according to local regulatory requirements. Opinions may contain outright "buy", "sell", "hold" or other opinions. The time horizon of this opinion is dependent on prevailing market conditions and there is no planned frequency for updates to the opinion.

This opinion is not independent of SCB's own trading strategies or positions. SCB and/or its affiliates or its respective officers, directors, employee benefit programmes or employees, including persons involved in the preparation or issuance of this document may at any time, to the extent permitted by applicable law and/or regulation, be long or short any securities or financial instruments referred to in this document or have material interest in any such securities or related investments. Therefore, it is possible, and you should assume, that SCB has a material interest in one or more of the financial instruments mentioned herein. If specific companies are mentioned in this communication, please note that SCB may at times do business or seek to do business with the companies covered in this communication; hold a position in, or have economic exposure to, such companies; and/or invest in the financial products issued by these companies. Further, SCB may be involved in activities such as dealing in, holding, acting as market makers or liquidity providers, or performing financial or advisory services including but not limited to, lead manager or co-lead manager in relation to any of the products referred to in this communication. SCB may have received compensation for these services and activities. Accordingly, SCB may have a conflict of interest that could affect the objectivity of this communication.

SCB has in place policies and procedures, logical access controls and physical information walls to help ensure confidential information, including material non-public or inside information is not disclosed unless in line with its policies and procedures and the rules of its regulators.

Please refer to <a href="https://www.sc.com/en/banking-services/market-disclaimer.html">https://www.sc.com/en/banking-services/market-disclaimer.html</a> for more detailed disclosures, including past opinions in the last 12 months and conflict of interests, as well as disclaimers. This document must not be forwarded or otherwise made available to any other person without the express written consent of SCB.

THIS IS NOT A RESEARCH REPORT AND HAS NOT BEEN PRODUCED BY A RESEARCH UNIT.